



New Features

STRONGER IN USE

- Stronger, redesigned body
- Reinforced base, wheel housing and comb construction
- Flexible lid to resist maximum strain
- Less wear and tear increasing expected lifetime
- Improved emptying characteristics thanks to redesigned and steel reinforced • trunnions
- Reinforced and protected hinge arrangement

EASIER TO MAINTAIN

- Universal, easily interchangeable parts -requiring fewer spare parts in stock •
- Smooth surface in the base area making for easier cleaning Lid less susceptible to wind and rain •
- •
- . Four safe and ergonomic handles - exchangeable
- . Improved and repositioned drain plug
- Lid side lip for automatic lid centring •

READY FOR THE FUTURE

- Improved health and safety characteristics
- Ready for use with recycling apertures and various options .
- . EN 840 (1997) certified, already based on expected EN 840 - 2004 revision
- Optimum space for customised markings •
- A solid backup arrangement and a backup set of moulds provide supply security

DETAILS 1100 litres Nominal volume Dead weight/useful load 50 kg / 440 kg Wheels 4, rubber, (2 with brakes) Material HDPE, UV resistant EN 840 (1997) & revision 2004 Standards Colours grey, blue, green, brown other colours on request


DIMENSIONS	
A - Overall height	1354 mm
B1 - Width	1373 mm
B2 - Width	1257 mm
C1 - Overall depth	1073 mm
C2 - Depth	580 mm
D - Upper edge comb	1206 mm
E - Wheel diameter	200 mm

Distributor

ADVANTAGES OF THE NEW DESIGN

We have not only redesigned our 1100 sl series, we have almost reinvented it. More than a variation, the flat lid model is a dedicated development, integrating numerous improvements to create a smoother design. This means lower operational costs, safer operation and easier handling. The next generation 1100 sl series offers you a product of the future.

Flat Lid



Stronger and symmetrically designed trunnions

Reinforced comb construction



Reinforced protected hinge arrangement

Lid side lip for guaranteed positioning

- Strong and smoothy finished lid pin
- Ergonomic side handles

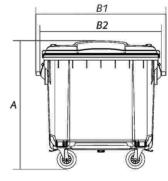


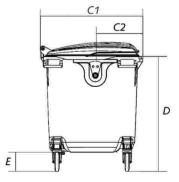
Body

- Repositioned and optimized drain plug
- Reinforced base construction
- Smooth corners in the base area



- Reinforced wheel housing
- Fasier maintenance thanks to smooth surfaces
- New and improved central brake system











www.ottoasiapac.com

